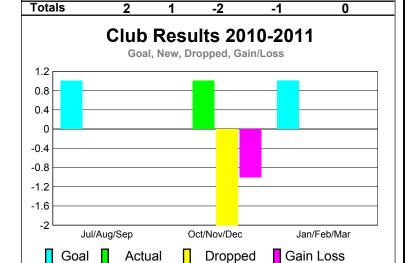
2010-2011 GMT Reports for District (or Undistricted) District 118 Y

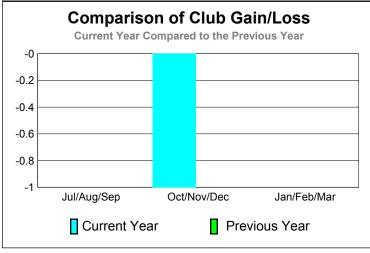


Clubs

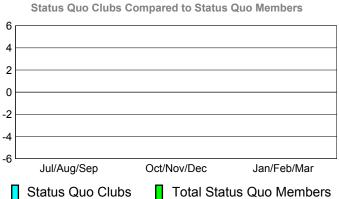
		201	2009-2010		
Month	New Club <u>Goal</u>	Actual New <u>Clubs</u>	Actual Dropped <u>Clubs</u>	Gain/ Loss of <u>Clubs</u>	Gain/ Loss of <u>Clubs</u>
Jul/Aug/Sep	1	0	0	0	0
Oct/Nov/Dec	0	1	-2	-1	0
Jan/Feb/Mar	1	0	0	0	0

Club Results





YTD Status Quo Clubs 2010-2011



Jan/Feb/Mar

/Dec Jan/Feb/Mar

Intel Status Oue Members

In Male

In Female

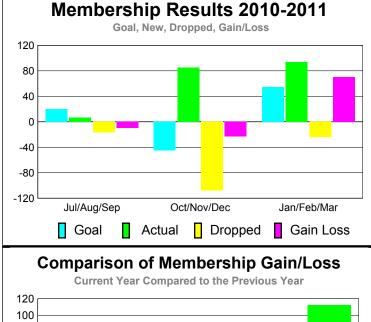
41%

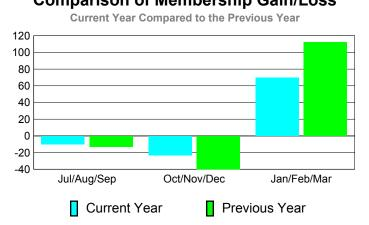
59%

Jul/Aug/Sep

42%

	<u> </u>	Member 201	Membership 2009-2010		
Month	Net Memb <u>Goal</u>	Actual New <u>Memb</u>	Actual Dropped <u>Memb</u>	Gain/ Loss of <u>Memb</u>	Gain/ Loss of <u>Memb</u>
Jul/Aug/Sep	20	7	-17	-10	-13
Oct/Nov/Dec	-45	85	-108	-23	-40
Jan/Feb/Mar	55	94	-24	70	112
Totals	30	186	-149	37	59





Gender Comparison 2010-2011

42%

58%

Oct/Nov/Dec